
6.1 VOCABULARY

USING ADVERBS TO ADD ATTITUDE



- A Circle the best adverb-adjective phrase for each situation described. Then write whether the phrase is positive (P), negative (N), or neutral (NE).
 - 1 I was deeply anxious / genuinely surprised when I heard I had won the award.
 - 2 I was understandably upset / genuinely surprised when I lost my passport on my vacation.
 - 3 After the show, he felt visibly shaken / immensely popular when they asked for his autograph.
 - 4 It would be highly unusual / remarkably calm for a cat to chase a dog up a tree.
 - 5 Helen was noticeably thrilled / deeply anxious while waiting for the results of her test.
 - 6 They were *incredibly helpful / utterly shocked* when they found out they had won the lottery.
 - 7 She was noticeably thrilled / visibly shaken after the terrible accident.
 - 8 Our dog was *remarkably calm / utterly shocked* during the storm. She slept right through it.
 - 9 I forgot my wallet, so an *incredibly helpful / immensely popular* stranger paid for my train ticket.
 - 10 He was noticeably thrilled / understandably upset about his promotion at work.
- B Choose five to seven adverbs from exercise A and combine them with your own adjectives. Write sentences that describe your feelings or opinions about recent events.

USING THE PREFIXES UNDER- AND OVER-



A Write the correct adjective from the box with either the prefix *under-* or *over-* based on what each sentence describes.

confident	crowded	developed	estimate	paid
priced	rated	whelmed	worked	

		under- / over-
1	I thought more people were coming to the party. Now I have a lot of extra food.	
2	Popular tourist spots always have too many people. It's hard to take a good picture.	
3	Most people don't know what a good actor she is or don't give her enough credit.	
4	I'm tired because I'm spending about 16 hours every day at the office.	
5	We gave the repairman way too much money for very little work.	
6	He was certain he'd get the job because of his experience, but the company hired someone else.	
7	Everyone in the room was full of different emotions after hearing her heartbreaking story.	
8	The homes in the area are really nice, but they are too expensive.	
9	The employees talked to their boss about not getting a high enough salary for the work they do.	
10	I wasn't very impressed by the performance tonight.	
11	Some countries do not have access to clean water and reliable electricity.	
12	I think the restaurant is charging less to its customers than what the service and food is worth.	
13	I think the gym is charging more than it should for the amount of equipment it has.	
14	In my opinion, the singer is not as good as everyone says she is.	
15	The city is growing every year. I think it's getting too big.	
16	Some company executives don't have much responsibility despite their high position.	

B Rewrite the sentences in exercise A using the *under-* and *over-* adjective.

ANSWER KEY

Teacher's notes for photocopiable activities: **VOCABULARY**

1.1 USING ADVERBS TO ADD DETAIL

page T-221

35 minutes

- Prepare Make one copy of the worksheet for each S.
- Introduce Explain to Ss that this activity involves reading the definitions and then writing the missing letters to form adverbs. Give each S a worksheet. Complete the first item with Ss to model the activity. Read the first definition aloud and elicit the correct answer: *drastically*. Direct Ss to write the missing letters in the spaces.
- **Do the task A** Ss complete the task individually, and then check with a partner.
- Check answers as a class.

Answers

1 drastically 2 inevitably 3 progressively 4 unquestionably 5 demonstrably

- **B** Read the instructions aloud. Ss write sentences using adverbs and their own ideas about the topic that follows.
- **Review** Ask Ss to share their sentences with the class.

1.2 TALKING ABOUT DEVELOPMENTS IN TECHNOLOGY

page T-222

40 minutes

- Prepare Make one copy of the worksheet for each S.
- Introduce Explain to Ss that they are going to match three clues with a vocabulary expression from the box. Give each S a worksheet. Read the expressions in the box and review pronunciation as needed. Complete the first item with Ss to model the activity. Read the first set of clues aloud and then elicit the correct answer: *computer-generated speech*. Direct Ss to write the word in the space provided.
- Do the task A Ss complete the task with a partner.
- Read the clues and ask volunteers to say the answers aloud.

Answers

- 1 computer-generated speech 2 artificial intelligence (AI)
- 3 chatbot 4 image recognition 5 voice activation
- 6 computer translation 7 beta version 8 facial recognition
- 9 operating system (OS) 10 virtual assistant
- 11 speech to text 12 working prototype
- **B** Read the instructions aloud. Ss choose six expressions from exercise A and write their own clues that describe examples of each type of technology. Circulate, monitor, and help Ss as necessary.
- Review Ask volunteers to share their sentences.

2.1 DESCRIBING PERSONALITY

page T-223

35 minutes

- **Prepare** Make copies of the worksheet and give one to each S.
- Introduce Explain that Ss will circle the correct adjective to complete each sentence. Complete the first item with Ss to model the activity. Write the first sentence on the board. Read the sentence aloud and emphasize the three options. Elicit the correct answer: *chatty*. Direct Ss to circle *chatty* for item 1.
- Do the task A Ss complete the task individually, and then check with a partner.
- Check answers as a class.

Answers

- 1 chatty 2 genuine 3 narrow-minded 4 sincere
- 5 accepting 6 talkative 7 antisocial 8 insensitive
- 9 Self-centered 10 aloof 11 open-minded 12 rigid
- **B** Read the instructions aloud. Ss work in pairs and put the adjectives from exercise A in the correct column. Then direct pairs to discuss which words are synonyms and antonyms and make a list.

Answers

Positive personality traits: genuine, sincere, accepting, openminded

Negative personality traits: aloof, antisocial, chatty, insensitive, narrow-minded, rigid, self-centered, talkative

• Review Ss share their answers with the class.

Answers

Synonyms: aloof and antisocial; chatty and talkative; genuine and sincere

Antonyms: open-minded and narrow-minded

2.2 USING THREE-WORD PHRASAL VERBS

page T-224

35 minutes

- Prepare Make one copy of the worksheet for each S.
- Introduce Explain to Ss that they will unscramble the letters to write the three-word phrasal verb that matches the definition of the phrasal verb. Give each S a worksheet. Complete the first item with Ss to model the activity. Read the definition aloud. Ask Ss to unscramble the letters to make the phrasal verb that matches. Elicit the answer: *run up against*. Direct Ss to unscramble the letters and then write the phrasal verbs in the spaces provided.

- Do the task A Ss work in pairs to complete the task.
- Check answers as a class.

Answers

- 1 run up against 2 come down to 3 face up to 4 fall back on 5 look down on 6 get through to 7 fit in with 8 mess around with 9 stand up for 10 put up with
- **B** Ss work individually to complete the sentences with the phrasal verbs from exercise A. Ss share their sentences with a partner.
- **Review** Ss take turns reading the sentences aloud with the correct phrasal verbs.

Answers

- 1 looks down on 2 stands up for 3 run up against
- 4 fit in with 5 comes down to 6 face up to
- 7 put up with 8 get along with 9 mess around with
- 10 fall back on

3.1 THOUGHT PROCESSES

page T-225

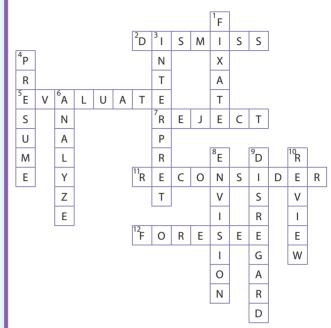
40 minutes

- **Prepare** Make copies of the worksheet and give one to each S.
- Introduce Explain to Ss that they will cross out words that do not belong in each category. Complete the first item with Ss to model the activity. Write the first category with its four words on the board. Emphasize that there are words that do not match the category. Read the category (thinking about the future) aloud and elicit the words: *evaluate* and *fixate*. Direct Ss to cross out the words *evaluate* and *fixate* for the first item.
- Point out that some items have two words that do not belong, and some have just one.
- **Do the task A** Ss complete the task individually and then check with a partner.
- Read each category and ask volunteers to say which words they crossed out.

Answers

1 evaluate; fixate 2 reject 3 foresee; envision 4 fixate 5 review; presume • **B** Read the instructions aloud. Ss complete the puzzle with words from exercise A.

Answers



• **Review** Call out the clues and ask volunteers to share their answers aloud.

3.2 DESCRIBING EMOTIONAL REACTIONS

page T-226

40 minutes

- Prepare Make one copy of the worksheet for each S.
- Introduce Give each S a worksheet. Explain to Ss that they will circle the correct reaction word for each conversation. Complete the first item with Ss to model the activity. Ask two volunteers to read A and B aloud. Reader B should emphasize the two choices in reaction words. Elicit the answer: *flustered*. Direct Ss to circle the word *flustered* on their worksheet. Then ask Ss whether the reaction is *positive*, *negative*, or *context dependent*. Elicit the answer: *negative*. Tell Ss to write N in the space provided.
- **Do the task A** Go over any unfamiliar vocabulary with Ss. Ss complete the task with a partner.
- Ask pairs of volunteers to read each conversation aloud and say the answer.

Answers

- 1 flustered N 2 hysterical CD 3 victorious P
- 4 forgiving P 5 harmless CD 6 gracious P
- 7 defensive N 8 melodramatic N 9 resourceful P
- 10 mellow P 11 spiteful N 12 composed P
- **B** Read the instructions aloud. Ss write true sentences about themselves using five to seven words from exercise A.
- Review Ask volunteers to share their sentences aloud.

4.1 DESCRIBING THINGS

page T-227

45 minutes

- Prepare Make one copy of the worksheet for each S.
- **Introduce** Give each S a worksheet. Explain to Ss that they first circle the correct word to complete each sentence, and then find it in the puzzle. Complete the first item with Ss to model the activity. Read the sentence aloud and ask Ss to circle the correct word to complete the sentence. Elicit the answer: *elaborate*. Direct Ss to find the word in the puzzle.
- Highlight the pronunciation of *elaborate* as an adjective (I'læb·ə·rət) in contrast to the way it is pronounced as a verb (I'læb·ə,reɪt).
- Do the task A Ss work individually to complete the task. Check answers as a class.

Answers

1 elaborate 2 filthy 3 mammoth 4 stringy 5 circular 6 multicolored 7 miniature 8 ridged 9 flaky 10 cylindrical 11 spiral 12 delicate

а	d	е	I	i	с	а	t	e	m	h	e	s
n	f	I	х	r	i	m	0	р	u	r	f	р
e	j	а	k	f	t	b	х	m	I	h	i	i
j	ο	b	m	k	i	s	e	i	t	g	I	r
h	р	0	I	e	f	r	n	n	i	t	t	а
S	t	r	i	n	g	у	а	i	с	w	h	Ι
i	m	а	m	m	0	t	h	а	0	s	у	b
d	q	t	ο	q	х	h	s	t	I	f	ο	r
n	Ι	е	а	s	f	i	b	u	0	k	f	i
d	b	u	g	u	а	d	m	r	r	I	I	d
с	i	r	с	u	I	а	r	e	e	j	а	g
р	r	j	q	р	t	w	g	k	d	t	k	e
с	у	I	i	n	d	r	i	с	а	I	у	d

- **B** Read the instructions aloud. Ss first categorize the words from exercise A in the chart. Direct them to leave room for nouns that will be modified by each of the describing words (adjectives). Ss then write nouns that logically can be described by each description word. Draw attention to the model answer.
- Review Ask Ss to share their answers with the class.

Answers

Qualities: elaborate, filthy, multicolored, flaky, delicate Size: mammoth, miniature Shape: stringy, circular, ridged, cylindrical, spiral

4.2 EYE IDIOMS AND METAPHORS

page T-228

40 minutes

- Prepare Make one copy of the worksheet for each S.
- Introduce Give each S a worksheet. Explain to Ss that they are going to replace the underlined words in each sentence with a phrase from the box. Complete the first item with Ss to model the activity. Read the sentence aloud and ask Ss to choose the phrase from the box that best replaces *very suddenly*. Elicit the answer: *in the blink of an eye*. Direct Ss to rewrite the sentence with the phrase in the space provided.
- Do the task A Ss work individually to complete the task.
- Read the original sentences and then ask Ss to reread them with their answers.

Answers

- 1 in the blink of an eye 2 caught my eye
- 3 without batting an eye 4 turned a blind eye to
- 5 in the public eye 6 see eye to eye 7 feasted our eyes on
- 8 in my mind's eye 9 bird's eye view of
- 10 have eyes in the back of their head
- 11 keep her eyes on the prize
- **B** Read the instructions aloud. Ss choose five to seven expressions from exercise A and use their own ideas to write sentences.
- **Review** Ask volunteers to share their sentences with a partner.

5.1 DESCRIBING REMOTE PLACES

page T-229

45 minutes

- Prepare Make one copy of the worksheet for each S.
- Introduce Give each S a worksheet. Explain to Ss that they will write a definition for each word. Encourage them to write as many definitions as they can without looking them up, but allow them to use a dictionary, their phone, or page 44 of the Student's Book if they need help.
- Do the task A Ss complete the task individually and then check definitions with a partner.
- Review definitions as a class.

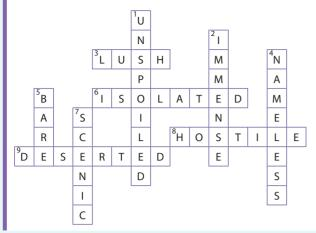
Suggested answers

- 1 made or done by an unknown person
- 2 left in a particular place or condition, usually forever
- 3 to have more than enough
- 4 unable to produce plants or fruit
- 5 unpleasant or more severe than is necessary
- 6 not near to other places
- 7 attractive in appearance
- 8 extremely big
- 9 as good as new; unchanged
- **B** Ss work individually to complete the puzzle with words from exercise A, and then check their answers with a partner.

Answers

Down: 1 unspoiled 2 immense 4 nameless 5 bare 7 scenic

Across: 3 lush 6 isolated 8 hostile 9 deserted



• **Review** Ask volunteers to take turns sharing their answers aloud.

5.2 TALKING ABOUT INFLUENCES

page T-230

50 minutes

- Prepare Make one copy of the worksheet for each S.
- Introduce Give each S a worksheet. Explain to Ss that they are going to complete each sentence with a word or phrase from the box. Point out that more than one word/ phrase might be correct for some sentences and that some words/phrases (*impact*, *influence*, *force*, and *trigger*) can be nouns or verbs. For verbs, Ss will need to write the correct forms. Complete the first item with Ss to model the activity. Write the sentence and the blank on the board. Elicit the correct answer: *The increased tax rates have impacted the city's economy considerably*. Demonstrate that the word *influenced* can also be used.
- **Do the task A** Ss complete the task individually and then check with a partner.
- Ask volunteers to take turns reading the complete sentences aloud.

Answers

- 1 influence/impact 2 impacted/influenced 3 force
- 4 motivate/force 5 trigger 6 impact/influence
- 7 consequence 8 source 9 triggered 10 result in
- 11 stem from 12 influence/impact 13 implications 14 forced
- 14 force
- **B** Ss work individually to identify each word they wrote in exercise A as a noun (N) or verb (V). Ss write one sentence for each of the words that can be both a noun and a verb (*impact*, *influence*, *force*, *trigger*). Ss share their sentences with a partner.

Answers

1 V 2 V 3 N 4 V 5 N 6 N 7 N 8 N 9 V 10 V 11 V 12 N 13 N 14 V

 Review Ask volunteers to share their answers and sentences with the class.

6.1 USING ADVERBS TO ADD ATTITUDE

page T-231

40 minutes

- Prepare Make one copy of the worksheet for each S.
- **Introduce** Give each S a worksheet. Explain that Ss will circle the best adverb-adjective phrase to express the subject's attitude in each situation. Complete the first item with Ss to model the activity. Read the sentence aloud and elicit the correct answer: *incredibly helpful*. Direct Ss to circle the phrase and then write whether the phrase is positive, negative, or neutral next to each sentence. Elicit the correct answer: *opinion (O)*.
- **Do the task A** Ss work individually to complete the task, and then check with a partner.
- Check answers as a class.

Answers

- 1 genuinely surprised P 2 understandably upset N
- 3 immensely popular P 4 highly unusual NE
- 5 deeply anxious N 6 utterly shocked P
- 7 visibly shaken N 8 remarkably calm P
- 9 incredibly helpful P 10 noticeably thrilled P
- **B** Read the instructions aloud. Ss write five to seven sentences using adverbs from exercise A and other adjectives describing their feelings or opinions about things that have happened recently.
- Review Ask for volunteers to share their sentences aloud.

6.2 USING THE PREFIXES UNDER-AND OVER-

page T-232

50 minutes

- **Prepare** Explain to Ss that they will write the correct adjective with *under* and *over* based on the meaning of the sentence. Give each S a worksheet. Complete the first item with Ss to model the activity. Read the sentence aloud and direct Ss's attention to the adjectives in the box. Remind them that adding the prefix *under* or *over* changes the meaning of the adjectives and one will match the sentence. Elicit the correct answer: *overestimated*. Direct Ss to write the word next to the sentence.
- Do the task A Ss work in pairs to complete the task.
- Check answers as a class.

Answers

- 1 overestimated 2 overcrowded 3 underrated
- 4 overworked 5 overpaid 6 overconfident 7 overwhelmed
- 8 overpriced 9 underpaid 10 underwhelmed
- 11 underdeveloped 12 underpriced 13 overpriced
- 14 overrated 15 overdeveloped 16 underworked
- **B** Read the instructions aloud. Ss rewrite the sentences in exercise A with the *under* and *over* adjectives.
- **Review** Ask volunteers to share their sentences aloud. Not all sentences will be the same.

7.1 TALKING ABOUT ANCESTRY

page T-233

40 minutes

- Prepare Make one copy of the worksheet for each S.
- Introduce Give each S a worksheet. Explain to Ss that they will unscramble the letters to spell the word correctly, and then write the word in the space to complete the sentence. Complete the first item with Ss to model the activity. Write the scrambled letters on the board and then read the sentence with the blank. Elicit the correct word from Ss and ask them to spell it: *inherit*. Direct Ss to unscramble the rest of the words and complete the sentences, changing the form of verbs if necessary.
- **Do the task A** Ss complete the task individually and then check with a partner.
- Check answers as a class.

Answers

1 inherited 2 heritage 3 ancestry 4 genes 5 genetic 6 ethnic 7 genealogy 8 ancestors 9 adopted

- **B** Ss work individually and use five to seven words from exercise A to write sentences about their families. Ss read their sentences aloud to a partner.
- **Review** Ask volunteers to read aloud an example sentence for each word in exercise A.

7.2 TALKING ABOUT CUSTOMS AND TRADITIONS

page T-234

45 minutes

- Prepare Make one copy of the worksheet for each S.
- Introduce Explain that Ss will circle the correct expression to match each definition. Write the definition for item 1 on the board with the two choices. Read the definition aloud. Elicit from Ss the correct answer and circle it: *observe*. Leave the definition and circled word on the board.
- Do the task A Give each S a worksheet. Ss work in pairs to complete the task.
- Check answers as a class.

Answers

1 observe 2 keep alive 3 festivities 4 significance 5 ritual 6 honor 7 practice 8 symbolize 9 rite 10 pay tribute to 11 mark 12 signify

- **B** Ss work individually to complete the chart with their own information. Then they use the information they recorded in the chart to write a summary that describes their cultural practices. Remind Ss to refer to the words in exercise A.
- Review Ask Ss to share their summaries with the class.

8.1 TALKING ABOUT ATTENTION AND DISTRACTION

page T-235

45 minutes

- Prepare Make one copy of the worksheet for each S.
- **Introduce** Give each S a worksheet. Explain to Ss that they will complete each sentence pair with one of the word pairs from the box. Read the word pairs from the box and point out that one word is a noun and the other is a verb. Complete the first item with Ss to model the activity. Elicit the correct answers: *distract* (a) and *distraction* (b). Direct Ss to write the words in the spaces to complete the sentences. Ask Ss to identify which word is a noun (*distraction*) and which word is a verb (*distract*) and to write *N* and *V* in the spaces provided.
- **Do the task A** Ss complete the task individually and then check with a partner.
- Check answers as a class.

Answers

1a interrupt – V 1b interruptions – N 2a concentration – N 2b concentrate on – V 3a distract – V 3b distraction – N 4a focus – N 4b focus on – V

- **B** Ss work individually to write sentences with the expressions using their own ideas. Ss then share their sentences with a partner.
- **C** Ss work individually to complete the sentence starters with their own ideas. Ss then discuss their ideas with a partner.
- **Review** Ss share the sentences they wrote for exercises B and C with the class.

8.2 EXPRESSIONS WITH GET

page T-236

40 minutes

- Prepare Make one copy of the worksheet for each S.
- Introduce Give each S a worksheet. Explain to Ss that they will complete each conversation with the correct expression with *get* from the box. Tell them they will need to change verb forms as necessary. Model the activity by reading the A line in the first conversation aloud. Direct Ss to look for the best expression in the box to complete the B line and elicit the answer: *got blown away*. Direct Ss to write the expression on their worksheet.
- Do the task A Ss complete the task with a partner.
- Check answers as a class.

Answers

- 1 got blown away 2 got the go-ahead 3 get accustomed to
- 4 getting complicated 5 got it right 6 getting at
- 7 got it straight 8 getting frustrated 9 got lost
- 10 get rid of 11 get attached

- **B** Ss work individually and choose six expressions with *get* from exercise A. Ss write sentences that are true for them and then share them with a partner.
- **Review** Ss share their sentences from exercise B with the class.

9.1 DISCUSSING HEALTH ISSUES

page T-237

40 minutes

- Prepare Make one copy of the worksheet for each S.
- Introduce Explain to Ss that they will read the definition and write the correct vocabulary word. Give each S a worksheet. Complete the first item with Ss to model the activity. Encourage Ss to refer to page 86 of the Student's Book if needed, and then elicit the correct answer that matches the definition: *blood pressure*. Direct Ss to write the word in the space provided.
- **Do the task A** Ss complete the task individually and then check with a partner.
- Check answers as a class.

Answers

- 1 blood pressure 2 cardiovascular disease 3 chronic pain
- 4 cholesterol levels 5 circulation 6 digestion
- 7 immune system 8 internal organs 9 joints
- 10 sedentary lifestyle 11 side effect 12 posture
- **B** Read the instructions aloud. Ss complete the chart with the words from exercise A.

Answers

Features of the body: digestion, immune system, internal organs, joints

Medical issues: blood pressure, cardiovascular disease, chronic pain, cholesterol levels, circulation, side effects Words associated with lifestyle: sedentary lifestyle, posture

• **Review** Ask volunteers to take turns reading their answers aloud.

9.2 DISCUSSING (LACK OF) SLEEP

page T-238

40 minutes

- Prepare Make one copy of the worksheet for each S.
- Introduce Give each S a worksheet. Explain to Ss that they will rewrite each question by replacing the underlined words with a phrasal verb from the box. Tell them to change the verb forms as needed. Model the activity by asking Ss the first question. Emphasize the underlined words in the question and ask Ss which phrasal verb in the box matches the meaning of those words. Elicit the answer: *wind down*. Then ask Ss to rewrite the question with the phrasal verb on their worksheet.

- Do the task A Ss work in pairs to complete the task.
- Check answers as a class.

Answers

1 wind down 2 pack 3 cut out 4 build up 5 keep you up 6 cut back on 7 fit into 8 rack up 9 adds up 10 drift off 11 slip away 12 drives

- **B** In pairs, Ss choose five to seven questions in exercise A. They ask each other the questions and answer with their own information.
- **Review** Ss share their partner's answers from exercise B with the class.

10.1 DISCUSSING GLOBAL FOOD ISSUES

page T-239

40 minutes

- Prepare Make one copy of the worksheet for each S.
- Introduce Explain to Ss that they will circle the correct word to complete each sentence and then find it in the puzzle. Give each S a worksheet. Complete the first item with Ss to model the activity. Read the sentence aloud and ask Ss to choose the correct word to complete the sentence. Elicit the answer: *foodstuffs*. Direct Ss to find the word in the puzzle.
- Do the task A Ss work individually to complete the task.
- **Review** Ss share their answers with the class. Display the puzzle on the board and ask Ss to circle the words as you go through each item.

Answers

1 foodstuffs 2 Grain 3 appetite 4 supply 5 consumption 6 superfood 7 cattle 8 shortages 9 livestock 10 nutritious 11 Cereal 12 fiber 13 wholesome

g	а	w	j	S	с	е	r	е	а	I	f	I	j
r	g	h	r	р	0	х	k	z	f	k	s	i	d
а	р	ο	f	i	n	d	e	r	w	с	k	v	с
i	q	I	с	d	s	h	0	r	t	а	g	e	s
n	b	e	0	h	u	b	r	с	d	t	с	s	u
v	g	S	х	b	m	b	d	h	у	t	s	t	р
q	v	0	s	u	р	р	I	у	f	I	f	ο	е
h	х	m	s	i	t	s	b	e	у	e	m	с	r
о	р	e	m	х	i	e	z	b	h	I	s	k	f
t	n	n	f	0	ο	d	s	t	u	f	f	s	0
а	ο	ο	а	v	n	e	e	d	h	I	i	n	0
Ι	n	u	t	r	i	t	i	0	u	S	b	v	d
у	h	а	s	n	d	i	р	х	d	e	e	с	n
а	р	р	е	t	i	t	е	n	m	d	r	b	х

10.2 DISCUSSING GLOBAL ENERGY ISSUES

page T-240

45 minutes

- Prepare Make one copy of the worksheet for each S.
- Introduce Give each S a worksheet. Explain to Ss that they will read each definition and then write the correct word or phrase from the box. Complete the first item with Ss to model the activity. Elicit the correct answer: renewable. Direct Ss to write the word in the space provided.
- **Do the task A** Ss complete the task individually, and then check with a partner.
- Check answers as a class.

Answers

- 1 renewable 2 off-grid 3 energize 4 solar panels
- 5 biofuel 6 fossil fuel 7 self-sustainable 8 power
- 9 low-carbon 10 carbon footprint
- **B** Read the instructions aloud. Ss complete the chart with the words from exercise A, and then write five to seven sentences using as many of the words in the chart as they can with their own ideas.
- **Review** Ss share their answers and sentences from exercise B with the class.

Answers

Adjectives: low-carbon, off-grid, renewable, self-sustainable Nouns: biofuel, carbon footprint, fossil fuel, power, solar panels Verbs: energize, power

11.1 DESCRIBING COLOR ASSOCIATIONS

page T-241

50 minutes

- Prepare Make one copy of the worksheet for each S.
- Introduce Give each S a worksheet. Tell Ss that they will circle the correct word that matches each definition. Explain that some definitions will have more than one answer. Model the activity by writing the first definition on the board and the three words. Ask Ss to look at the three possible answers. Elicit the correct answers: *convey, transmit*. Direct Ss to circle the words on their worksheet.
- **Do the task A** Ss complete the task individually and then check with a partner.
- Check answers as a class.

Answers

- 1 convey, transmit 2 imply 3 reflect 4 resonate with 5 evoke, conjure up 6 capture
- **B** Ss work individually to circle the correct word to complete each sentence. Ss check their answers with a partner.

Answers

- 1 implies 2 resonated with 3 transmits 4 reflect
- 5 capture 6 evoke 7 convey 8 conjures up

• **C** Ss work individually to circle the correct adjective to match the type of color in each sentence. Then they rewrite the sentence using the circled word. Ss read their sentences to a partner.

Answers

- 1 muted 2 bold 3 vibrant 4 neutral 5 pastel
- 6 saturated
- **Review** Ask volunteers to share their rewritten sentences with the class.

11.2 COLOR EXPRESSIONS

page T-242

40 minutes

- Prepare Make one copy of the worksheet for each S.
- Introduce Give each S a worksheet. Explain to Ss that they will write the color expression that matches what is described in each question. Model the activity by writing the first question on the board. Direct Ss to refer to page 110 of the Student's Book if needed. Elicit the answer: *cut through red tape*. Ss write the expression next to the question in item 1 on their worksheet.
- Do the task A Ss complete the task with a partner.
- Check answers as a class.

Answers

- 1 cut through red tape 2 see red 3 green party
- 4 green / a greenhorn 5 green thumb 6 in the red
- 7 get the green light 8 a greenhorn / green
- 9 caught red-handed 10 green around the gills 11 turn red
- **B** Ss work individually to answer the questions in exercise A with their own information. Remind them to use the color expressions in their answers. Ss then ask and answer the questions in pairs.
- **Review** Ask volunteers to share their partner's answers with the class.

12.1 TALKING ABOUT CHANGE

page T-243

45 minutes

- Prepare Make one copy of the worksheet for each S.
- **Introduce** Give each S a worksheet. Explain to Ss that they will choose the correct word to complete each sentence. Model the activity by reading the first sentence aloud. Elicit the answer: *transition*. Write the word *transition* on the board and ask Ss whether it is an adjective, noun, or verb (noun). Direct Ss to write N in the space next to the first sentence. Go over any unfamiliar vocabulary with the class.
- **Do the task A** Ss work individually to complete the task and then check with a partner.

• Check answers as a class.

Answers

```
1 transition – N 2 shake-up – N 3 undergo – V
4 disruption – N 5 innovative – A 6 resistance – N
7 implement – V 8 facilitate – V 9 adaptation – N
10 innovations – N 11 embrace – V
```

- **B** Read the instructions aloud. Ss complete the sentences with their own ideas about change.
- Review Ask volunteers to share their ideas with the class.

12.2 DESCRIBING CHANGE

page T-244

50 minutes

- Prepare Make one copy of the worksheet for each S.
- Introduce Give each S a worksheet. Explain to Ss that they will unscramble the letters in each item to describe the type of change mentioned in each sentence. Complete the first item with Ss to model the activity. Write the scrambled letters on the board and then read the sentence aloud. Elicit the correct word: *welcome*. Direct Ss to write the word in the space next to the first sentence.
- Do the task A Ss complete the task individually and then check with a partner.
- Check answers as a class.

Answers

1 welcome 2 subtle 3 unforeseen 4 sweeping 5 abrupt 6 refreshing 7 profound 8 fundamental 9 lasting 10 desired 11 gradual 12 drastic 13 radical

- **B** Read the instructions aloud. Ask a volunteer to read the example sentence aloud. Ss use words from exercise A to describe some changes that can happen in each situation. Monitor and help as necessary.
- **Review** Ask volunteers to share their answers with the class.